MIMO-3-V2-15



ANTENNAS | MIMO-3-V2-15

5 - IN - 1 TRANSPORTATION & AUTOMOTIVE ANTENNA

2X2 LTE (MIMO), 2X2 DUALBAND WIFI (MIMO), GPS/GLONASS













Machine





















1710-2700 & 3400-

2.4-2.5 & 5.0-6.0









GPS included

5-in-1 high performance multi frequency 2G/3G/4G/LTE antenna (5G Ready)

- 2 x MiMo LTE, 2 x MiMo WIFI & GPS / GLONASS
- Ultra-Wideband, includes 450MHz and 3.5GHz CBRS Bands
- Robust and water resistant (IP68) antenna
- Ideal for transportation & marine use
- Multi mounting options for easy installation

Product Overview

The MIMO-3-V2-15 consists of a 5-in-1 antenna system within a single housing, providing 2x Cellular, 2x Wi-Fi and a GPS/GLONASS. This antenna is specifically designed for the transportation and marine industry. The 2x Cellular MIMO antennas (for 2G/3G/4G) covers the contemporary 690MHz to 2700MHz bands, as well as the new emerging LTE and 5G spectrum for 450MHz and 3.5GHz CBRS bands, which is becoming popular across the various international cellular network operators for LTE. This antenna, due to its wide band capabilities, can be used across different operators and technologies and is ready for future cellular technologies such as 5G up to 3.8GHz. The antenna provides two separate dual-band Wi-Fi antennas, providing concurrent 2.4GHz and 5GHz on each antenna with 2x2 MIMO capability. The fifth antenna is a high-performance active GPS/GLONASS system operating down to -40 degrees. The antenna exceeds the performance of most competitors due to the attention to the design of this high-performance antenna. The radiation patterns of all radiating elements provide an excellent balance between omnidirectionality, pattern diversity and good radiation abilities at the desired elevation, which is important for this type of antenna, especially for the transportation and marine market. Main applications are for commercial/industrial vehicles, marine, M2M and other IoT systems using a wide range of radio technologies, while remaining future proof over the wide frequency band offered by this antenna.

Features

- Ultra-wideband 410MHz to 470MHz, 690MHz to 2700MHz and 3400MHz to 3800MHz bands
- Cleverly designed decorrelated antennas give superior MIMO performance in both Wi-Fi (dual band) and cellular bands
- Above features maintained from 698MHz to 5800MHz in relevant bands, including the 450MHz band
- Careful mechanical design provides ruggedness, corrosion, water, dust resistance (IP68)

Application Areas

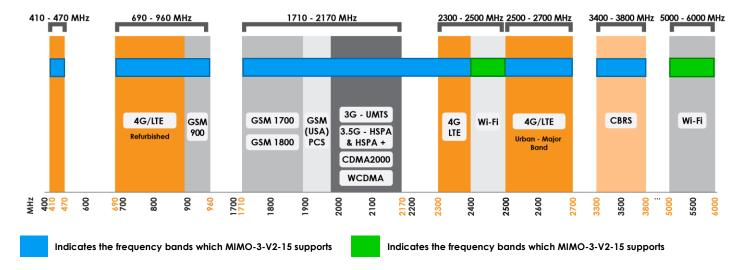
- Transport broadband and Wi-Fi distribution, automation and telemetry for Busses, Utility, Trucking & Public Safety vehicles
- Industrial factory automation, robotic machinery and other M2M systems telemetry
- Farming & Agricultural automation such as M2M & IoT
- Broadband cellular to WiFi distribution for Marine / Boats (inland and near coastal vessels)
- Mining Vehicles & Machinery communications, telemetry and automation (M2M & IoT)





Frequency Bands - Cellular & Wi-Fi

The MIMO-3-V2-15 is suitable for the following Cellular frequency bands | 410-470 MHz | 690-960 MHz | 1710-2170 MHz | 2300-2500 MHz | 2500-2700 MHz | 3400-3800 MHz | and the following Wi-Fi frequency bands | 2400-2500 MHz | 5000-6000 MHz |



Antenna Overview

	() LTE	Wi Fi DUALBAND	GPS
Ports	1 & 2	3 & 4	5
SISO / MIMO	2x2 MIMO	2x2 MIMO	N/A
Frequency Bands	410 MHz - 3800 MHz	2.4 - 2.5 & 5-6 GHz,	1575.42 MHz/1600 MHz
Peak Gain	5.8 dBi	7 dBi	21 dBi
Coax Cable Type	Twin HDF-195	Twin HDF-195	RTK-031
Coax Cable Length	2m	2m	2m
Connector Type	SMA Male	SMA Male	SMA Male



Electrical Specifications - Cellular

410-470 MHz 690-960 MHz Frequency bands: 1710-2700 MHz

3400-3800 MHz

Gain (max) Port 1 & 2: 5.8 dBi

VSWR Port 1 & 2: ≤2.5:1

10 W Feed power handling:

Input impedance: 50 Ohm (nominal)

Polarisation: Linear Vertical

> 0.35 dB/m @ 900 MHz 0.53 dB/m @ 2000 MHz

Coax cable loss: 0.6 dB/m @ 2500 MHz 0.72 dB/m @ 3500 MHz

Path to Ground: Yes

GPS/Glonass Antenna Electrical Specifications

1575.42MHz/1600MHz Frequency Range (GPS):

Gain (Max): 21+/-2dBi

VSWR: ≤1.5:1

DC Voltage: 2.7-3.3 V

DC Current: 5-15mA

Noise Figure: ≤1.5 dB

50 Ω Nominal Impedance:

Polarisation: RHCP

12dB Min f0+50MHz, Filter Out Band Attenuation:

16dBi Min f0-50MHz

Cable: 0.04m Micro Cable 1.13

Connector: SMA male

Voltage: 2.7 - 3.3V

50 Max. Power-W:

Wi-Fi Electrical Specifications

2400-2500 MHz Frequency: 5000-6000 MHz

Gain (Max): 7 dBi

≤2.5:1 over 95% of the band VSWR:

Feed power handling: 10 W

Nominal input impedance: 50 Ohm (nominal)

Polarisation: 2 x Vertical linear

0.6 dB/m @ 2500 MHz

0.72 dB/m @ 3500 MHz

0.981 dB/m @ 5800 MHz

Path to Ground: Yes

Coax Cable & Connector Type -Cellular & Wi-Fi

2m ±5% Cable length:

Twin HDF 195 Coax cable type:

Connector type: SMA (Male) Coax Cable & Connector Type - GPS

Cable length: 2m ±5%

RTK-031 Coax cable type:

Connector type: SMA (Male) *The coax cables & connectors are factory mounted to the antenna

Product Box Contents

Antenna: A-MIMO-0003-V2-15

Threaded Spigots (Up to 60mm

Mounting bracket: clamping thickness), Adhesive Surface

Mounting & Optional Magnetic Mount

Adapters: RPSMA(m) To SMA (f)

Ordering Information

Commercial name: MIMO-3-V2-15

Order product code: A-MIMO-0003-V2-15

0707273470263 EAN number:

Mechanical Specifications

Product dimensions 253 mm x 128 mm x 144 mm

Packaged dimensions: 265 mm x 211 mm x 204 mm

Weight: 1.36 kg

Packaged weight: 1.46 kg

Radome material: UV Stable SAN Marine ASA

Brilliant White, Pantone P 179-1 C Radome colour:

Spigot, Surface with Magnetic mount option **Mounting Type:**

Environmental Specifications, Certification & Approvals

Wind Survival: <220 km/h

Temperature Range

(Operating):

-40°C to +80°C

Environmental Conditions: Outdoor/Indoor

Water ingress protection

ratio/standard:

IP 68

MIL-STD 810F/ASTM B117 Salt Spray:

Operating Relative Humidity: Up to 98%

Storage Humidity: 5% to 95% - non-condensing

Storage Temperature: -40°C to +80°C

Flammability Rating: UL 94-HB, ECE-R118.02 Certified cables

Impact resistance: IK 10

Product Safety & Complies with CE, EN, CSA, RoHS and

Environmental:





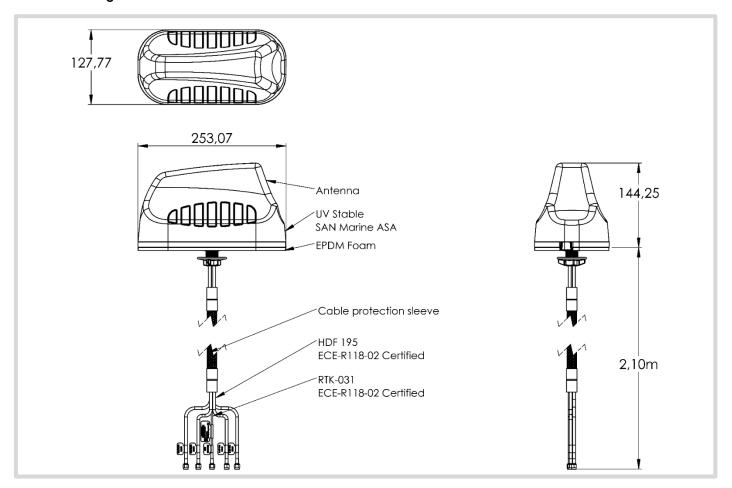




Coax cable loss:

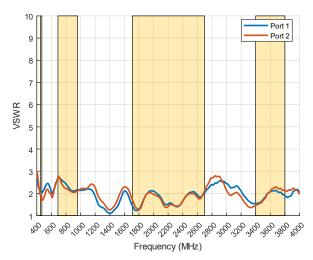


Technical Drawings



Antenna Performance Plots

VSWR: Cellular Antenna



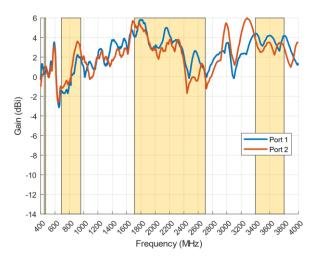
Voltage Standing Wave Ratio (VSWR)*

VSWR is a measure of how efficiently radio-frequency power is transmitted from a power source, through a transmission line, into a load. In an ideal system, 100% of the energy is transmitted which corresponds to a VSWR of 1:1.

The MIMO-3-V2-15 delivers superior performance across all bands with a VSWR of \leq 2.5:1

*Measured with 2m low loss cable

Gain: Cellular Antenna

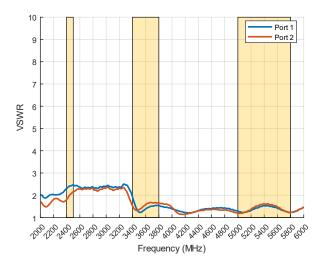


Gain in dBi

5.8 dBi is the peak gain across all bands from 410-470, 690-960 1710-2700 & 3400-3800 MHz



VSWR: Wi-Fi Antenna



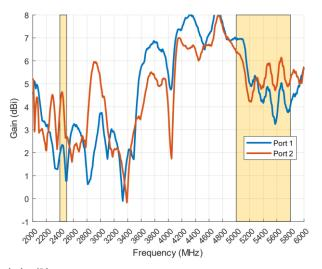
Voltage Standing Wave Ratio (VSWR)*

VSWR is a measure of how efficiently radio-frequency power is transmitted from a power source, through a transmission line, into a load. In an ideal system, 100% of the energy is transmitted which corresponds to a VSWR of 1:1.

The MIMO-3-V2-15 delivers superior performance across all bands with a VSWR of \leq 2.5:1 over 95% of the band

*Measured with 2m low loss cable

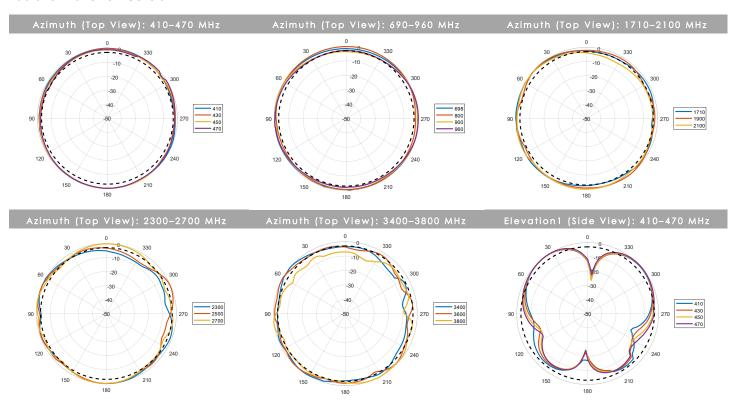
Gain: Wi-Fi Antenna



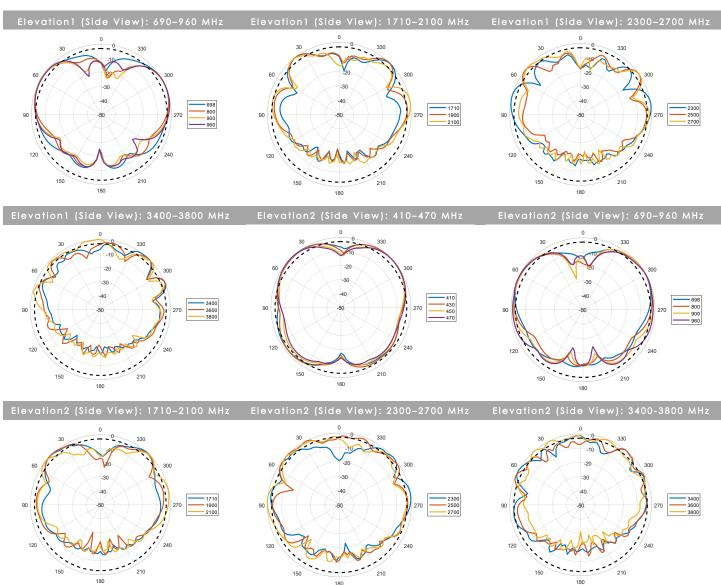
Gain in dBi

7 dBi is the peak gain across all bands from 2400-2500 & 5000 – 6000 MHz

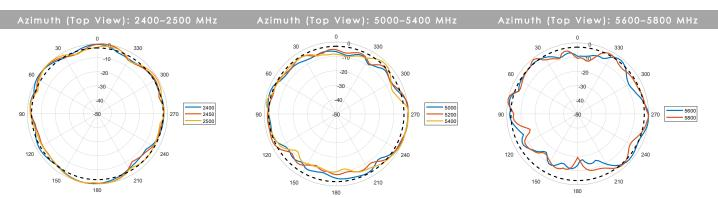
Radiation Patterns – Cellular



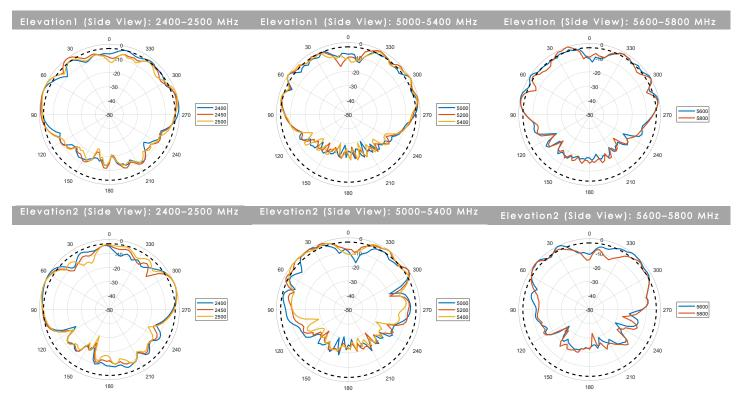




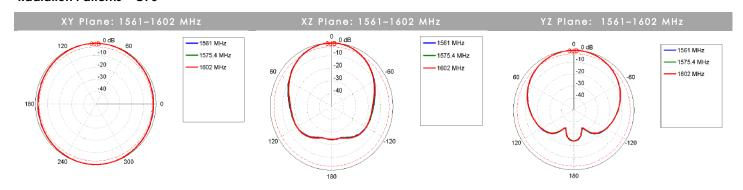
Radiation Patterns – WiFi





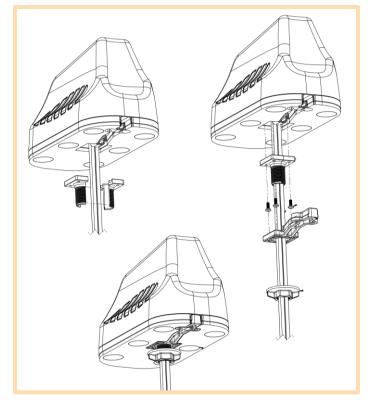


Radiation Patterns – GPS



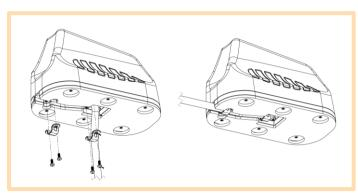


Mounting Options



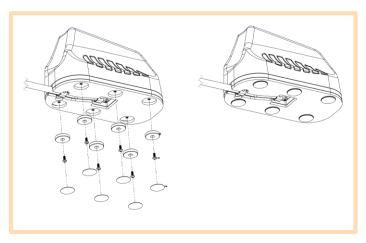
Standard Spigot Mount

Threaded Spigot Mounting



Surface Mount

Adhesive Surface Mounting



Magnetic Mount

Optional Magnetic Base Kit



Additional Accessories



A-MBK-0001-V1.0

Magnetic Base Kit



A-CAB-118

5 x 5m Extension cables for 5-in-1 Antennas



A-CAB-119

5 x 3m Extension cables for 5-in-1 Antennas

Contact Poynting

Poynting Antennas (Pty) Ltd - Head Office Unit 4, N1 Industrial Park Landmarks Avenue, Samrand, 0157 South Africa

Phone: +27 (0) 12 657 0050 **E-mail:** sales@poynting.co.za

Poynting Europe

Regus Business Center Neue Messe Riem Kronstadter Straße 4 81677 München Germany

Phone: +49 89 208026538

E-mail: sales-europe@poynting.tech